

UNIVERSITY OF CAMBRIDGE INTERNATIONAL EXAMINATIONS General Certificate of Education Ordinary Level

	CANDIDATE NAME		
	CENTRE NUMBER		CANDIDATE NUMBER
* 6 2 5 6 8 1 6 3 9	CHEMISTRY Paper 4 Alterna	ative to Practical	5070/41 October/November 2012 1 hour
	Candidates ans No Additional N	wer on the Question Paper. Iaterials are required.	

READ THESE INSTRUCTIONS FIRST

Write your Centre number, candidate number and name on all the work you hand in. Write in dark blue or black pen.

You may use a soft pencil for any diagrams, graphs or rough working. Do not use staples, paper clips, highlighters, glue or correction fluid. DO NOT WRITE IN ANY BARCODES.

Answer all questions.

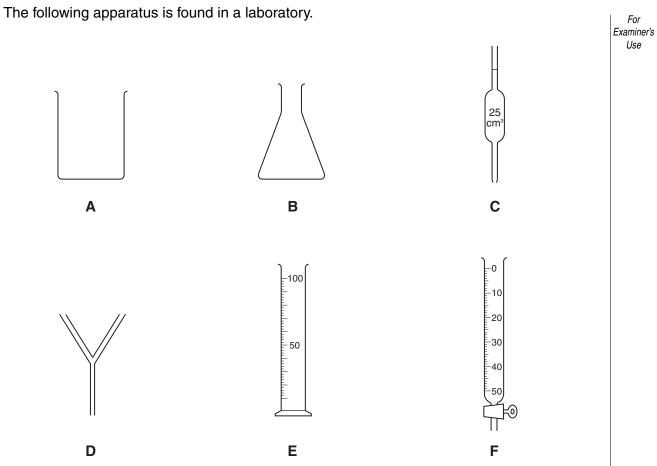
Write your answers in the spaces provided in the Question Paper.

The number of marks is given in brackets [] at the end of each question or part question. At the end of the examination, fasten all your work securely together.

For Examiner's Use	

This document consists of 14 printed pages and 2 blank pages.





Write the letter of the apparatus most suitable for the purpose in the table below.

	purpose	
(a)	(a) removing 25.0cm^3 of a liquid from a container	
(b)	(b) measuring about 60 cm ³ of a liquid	
(c)	(c) as a titrating flask	
(d)	to separate a precipitate from a solution	

[Total: 4]

For

Use

1

		nt is given two test-tubes, one of which contains magnesium metal, the other um oxide.
(a)	Des	cribe the appearance of
	(i)	magnesium,
		[1]
	(ii)	magnesium oxide.
		en dilute hydrochloric acid is added to the test-tube containing magnesium, a gas is duced.
	(i)	Name the gas.
		gas[1]
((ii)	Give a test to identify the gas.
		test
		observation[1]
(iii)	Construct the equation for the reaction between hydrochloric acid and magnesium.
		[1]
(c)	(i)	How can magnesium be converted into magnesium oxide?
		[1]
	(ii)	Construct the equation for the reaction.
		[Total: 7]

3 (a) A student is given a test-tube containing an unknown colourless liquid. Examiner's Suggest a **chemical** test to confirm the presence of water in the liquid.[3] (b) Suggest how the student can find out whether or not the liquid is pure water.[2] [Total: 5] A student makes zinc sulfate by adding powdered zinc carbonate to a beaker half-filled with 4 dilute sulfuric acid. The equation for the reaction is $ZnCO_3 + H_2SO_4 \rightarrow ZnSO_4 + CO_2 + H_2O_3$ (a) Give a test for carbon dioxide. test observation[1] (b) (i) If the acid is in excess how will the student know when the reaction has stopped?[1] (ii) If the zinc carbonate is in excess what additional observation will the student make when the reaction has stopped?[1] (c) To ensure that all the acid is neutralised, the student adds excess zinc carbonate. The mixture is well stirred. How is the unreacted zinc carbonate removed from the mixture?[1]

https://xtremepape.rs/

For

Use

 (d) The student repeats the experiment, this time adding excess zinc carbonate to of 0.5 mol/dm³ sulfuric acid. Calculate the number of moles of sulfuric acid used in the experiment. 	o 100 cm ³ Examiner's Use
r (e) Using your answer to (d) and the equation, calculate	noles [1]
 (e) Using your answer to (d) and the equation, calculate (i) the mass of zinc sulfate which is produced, [A_r: O, 16; S, 32; Zn, 65] 	
(ii) the volume of carbon dioxide evolved. [One mole of a gas occupies 24 dm ³ at room temperature and pressure.]	g [2]
	. cm ³ [1] [Total: 8]
In questions 5 to 8 place a tick (\checkmark) in the box against the correct answer. A student adds some zinc to a beaker containing aqueous copper(II) sulfate. After pink deposit is seen and the solution becomes colourless.	a while a
Which of the following reactions takes place?	
 (a) addition (b) hydrolysis (c) neutralisation 	
(d) redox	[1]
	[Total: 1]

5

© UCLES 2012

In doing a titration, five students each add hydrochloric acid from a burette to 25.0 cm³ of aqueous sodium hydroxide. The volumes of hydrochloric acid are shown in the table below.

student	1	2	3	4	5
volume/cm ³	25.2	25.3	25.3	26.1	25.2

Which of the following could be a reason for the result obtained by student 4?

- (a) The burette had been washed with hydrochloric acid.
- (b) The flask had been washed with aqueous sodium hydroxide.
- (c) The student had used too much indicator.
- (d) The pipette had been washed with aqueous sodium hydroxide.

[1]

[Total: 1]

7 A student does a series of experiments in which a halogen is displaced from its salt by the addition of another halogen.

5070/41/O/N/12

Which result is not correct?

6

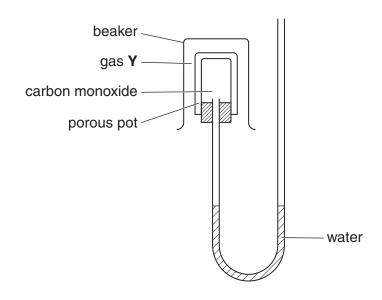
	halogen	salt	halogen produced
(a)	Br ₂	KCl	Cl ₂
(b)	Br ₂	KI	I ₂
(c)	Cl ₂	KBr	Br ₂
(d)	Cl ₂	KI	I ₂

[1]

[Total: 1]

For Examiner's Use

8 A beaker of an unknown gas Y is inverted over a porous pot containing carbon monoxide.



The apparatus is left for a while but the water level does not change.

The gas **Y** could be

- (a) ammonia,
- (b) carbon dioxide,
- (c) chlorine,
- (d) nitrogen.

[*A*_r; H, 1; C, 12; N, 14; O, 16; C*l*, 35.5]

[1]

For Examiner's Use

[Total: 1]



9 A student is given a sample of an organic acid and asked to For Examiner's determine its relative molecular mass Use • suggest its formula. The student titrates **R**, an aqueous solution containing 7.00 g/dm^3 of the organic acid, with S, an aqueous solution containing 0.100 mol/dm³ of sodium hydroxide. (a) 25.0 cm³ of **S** is transferred into a conical flask. A few drops of phenolphthalein indicator are added to the conical flask. **R** is put into a burette and added to the solution in the conical flask until an end-point is reached. Phenolphthalein is colourless in acid solution and pink in alkali solution. What is the colour of the solution in the conical flask (i) before **R** is added at the end-point? (ii)[1] (b) The student does three titrations. The diagrams below show parts of the burette with the liquid levels at the beginning and end of each titration. first titration second titration third titration 26 48 22 34 F 27 8 49 23 35 9 28 Use these diagrams to complete the following table. titration number 1 2 3 final burette reading/cm³ initial burette reading/cm³

Summary

Tick (\checkmark) the best titration results.

volume of **R** used/cm³

best titration results (\checkmark)

Using these results, the average volume of ${\ensuremath{\textbf{R}}}$ is

https://xtremepape.rs/

5070/41/O/N/12

..... cm³ [4]

(c)	Calculate the number of moles of sodium hydroxide in $25.0 \mathrm{cm}^3$ of S .	
(•)		For Examiner's
		Use
	moloo [1]	
	moles [1]	
(d)	Given that 1 mol of acid neutralises 1 mol of sodium hydroxide, use your answer in (c) to	
(9)	deduce the number of moles of the organic acid in the average volume of R .	
	moles [1]	
(e)	Calculate the number of moles of the acid in 1.00 dm ³ of R .	
. ,		
	moles [1]	
(f)	Using your answer to (e) and the information that R contains 7.00 g/dm^3 of the acid,	
	calculate the relative molecular mass of the acid.	
		1

 $C_nH_{2n+1}CO_2H$ Where **n** is a whole number. Using your answer to (f), deduce the value of n and hence the formula for the organic acid. [*A*_r : H,1; C,12; O,16] Formula for the organic acid is[1] (h) The organic acid can be produced by oxidising an alcohol. Give the name and formula of the alcohol. (i) name [1] formula (ii) Suggest an oxidising agent which may be used. [Total: 14]

For Examiner's

Use

(g) The organic acid has the formula

10 T is a compound which contains two ions.

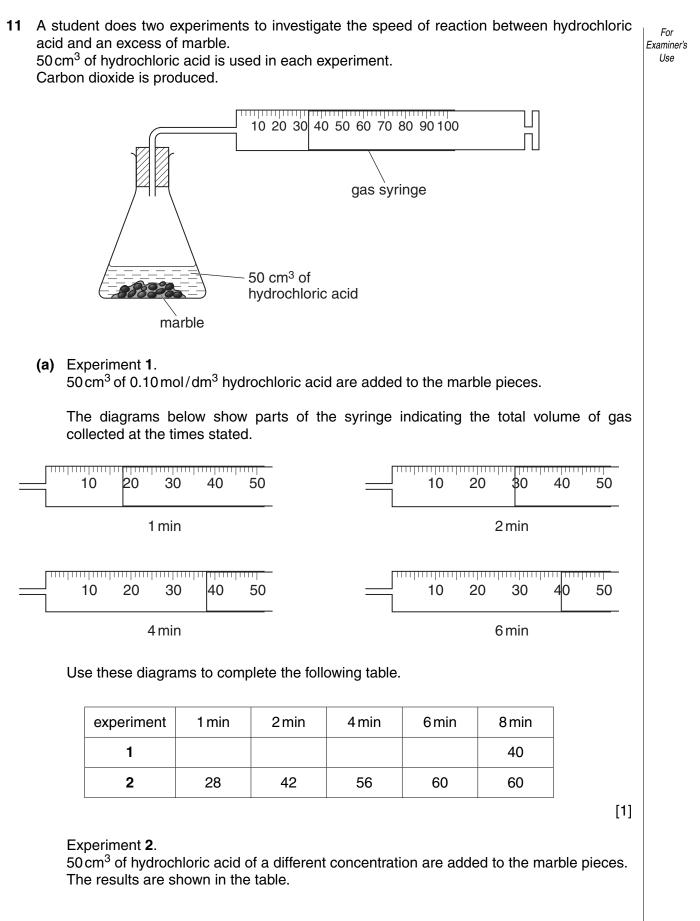
Complete the table by adding the conclusion for (a), the observations for (b)(i) and (ii) and (c)(i) and (ii), and both the test and observation for (d).

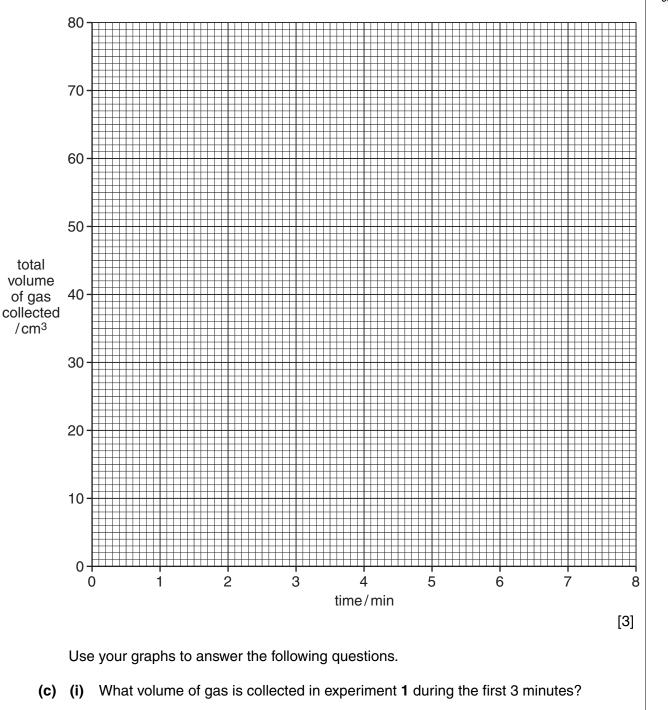
For Examiner's Use

		test	observation	conclusion
(a)	 (a) T is dissolved in water and the solution divided into three parts for use in (b), (c) and (d). 		A colourless solution is formed.	
(b)	(i) (ii)	To the first part, aqueous sodium hydroxide is added until a change is seen. An excess of aqueous sodium hydroxide is added to the mixture from (i).		T may contain Al ³⁺ or Zn ²⁺ ions.
(c)	(i) (ii)	aqueous ammonia is added until a change is seen. An excess of aqueous ammonia		T contains Zn ²⁺ ions.
		is added to the mixture from (i) .		
(d)				T contains I [−] ions.

Conclusion: the formula of compound **T** is

[Total: 7]





(b) Plot the results for both experiments on the grid and join each set of points with a smooth curve.

For Examiner's Use

experiment 1 cm³ [1]

https://xtremepape.rs/

For Examiner's Use	The speed of a reaction may be calculated using the formula: speed of reaction = $\frac{\text{volume of gas produced/cm}^3}{\text{time taken/min}}$ Calculate the speed of reaction in experiment 2 over the first 3 minutes. 	(ii) (iii)
	[2] third experiment is done in which 50 cm ³ of 0.10 mol/dm ³ hydrochloric acid is added an excess of powdered marble. In your grid sketch the curve you would expect to see for the results of this experiment. [2] [Total: 11]	to a

BLANK PAGE

15

BLANK PAGE

16

Permission to reproduce items where third-party owned material protected by copyright is included has been sought and cleared where possible. Every reasonable effort has been made by the publisher (UCLES) to trace copyright holders, but if any items requiring clearance have unwittingly been included, the publisher will be pleased to make amends at the earliest possible opportunity.

University of Cambridge International Examinations is part of the Cambridge Assessment Group. Cambridge Assessment is the brand name of University of Cambridge Local Examinations Syndicate (UCLES), which is itself a department of the University of Cambridge.